

Jacobs Ladder Commercial Price List

Unit	Quantity	Price
Jacobs Ladder	1	\$4,295.00
Jacobs Ladder 2	1	\$3,295.00
Stairway	1	\$4,495.00
Stairway GTL	1	\$4,995.00
Effective Date:	7-Feb-18	
Company Representative Title		





STAIRWAY

Ultimate Stair Climber



SELF POWERED - put it anywhere in a health club/training center

LOWEST COST OF OWNERSHIP / ECO-FRIENDLY

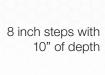
CEILING HEIGHT REQUIREMENT of 8.5 FEET

SPEED RANGE 25-160 Steps Per Minute

WARRANTY 4 YEARS PARTS / 1 YEAR LABOR

EASY TO USE CONSOLE

Intuitive, On-Screen Instructions, Get On and GO







PRODUCT SPECIFICATIONS

Frame: Welded Tubular Steel

Length: 54" Width: 30.5" Height: 75.5" Weight: 300 lbs

Stairs: Steel with Polyvinyl Tread Case: ABS Plastic

Handle: Power-coated Steel Tube

Power: Self-Powered

Ceiling Height Requirement:

8.5 Feet

Digital Readouts: Elapsed Time, Steps Climbed, Rate (Steps/Min), Calorie Burn, Heart Rate (wireless) Max User Weight: 350 lbs. Warranty: 4 Years on Parts / 1 Year

on Labor









Toll Free: 866.697.4100 | jacobsladderexercise.com

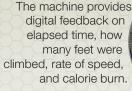
JACOBS LADDER"

Ultimate Fitness Experience

Unlike most cardio machines, Jacobs Ladder was engineered to provide the user with physiological benefits which makes it the perfect piece of cardio equipment for anybody.

Jacobs Ladder is a patented climbing machine with ladder-type rungs on a non-motorized continuous treadmill. It's self-paced, so the faster you go, the faster it goes. Jacobs Ladder is used by pro football teams, the FBI, the Army, the Navy, West Point and numerous Division I universities to improve their strength and conditioning programs.

Jacobs Ladder offers the option to exercise both your arms and legs so you get a superb cardiovascular workout, burning more calories in a relatively short amount of time.







The Ladder's 40° angle offers natural climbing motion, which takes stress off the lower back, hips and knees.

Low Impact On Joints Takes Stress off Lower Back & Hips Takes Stress off of knees Fully Dynamic Climbing Stroke Heiaht Adiustment Automatic Speed Adjustment Total Body Option Low Maintenance Costs

Traditional cardio machines don't compare to the features and benefits of Jacobs Ladder.

PRODUCT SPECIFICATIONS

Frame: Welded Tubular Steel

Length: 76" Width: 31.25" Height: 65.5" Weight: 325 lbs Rungs: Solid Maple Case: ABS/Polyethylene Power: Self-Powered

1 Year on Labor







L10 COMMERCIAL TREADMILL

STAMINA & RESILIENCE

Landice built its reputation on the quality and craftsmanship of its treadmills. Since 1967, we have continuously engineered the most innovative and durable fitness products in the industry.

THE FINEST TREADMILLS

The L10 is our newest treadmill specifically designed for demanding club environments. With its 5-horsepower AC drive, the L10 is the perfect complement to any high-use setting. Its sleek design and durable construction are trademark elements of Landice's engineering heritage. We make a machine you can depend upon.





EXPERT CRAFTSMANSHIP SINCE 1967

DISPLAY			
Center Display	8 1/2" cut glass display with 1/4 mile track		
Statistics	Time, Speed, Distance, Incline, Calories, Calories per hour, Pace, Pulse, METs, Watts and Lap Counter		
Programs	Built-in Programs: 5 (Fat Burn, Intermediate, Advanced, Intervals, Endurance) User Programs: 2		
Presence Detection	Presence detection will turn off the treadmill if the control panel keys, heart rate or foot plant is not detected within 60 seconds. This feature can be turned on or off.		
Sound	Console will beep when changes are made. This feature can be turned on or off.		
Keypad	Numeric keypad with express speed and incline keys		

CONSOLE		
CSAFE Jack	Yes (External on the side of display)	
TV (Optional)	Bracket with BVE TV, Coaxial cable or HDMI jack located on upright leg	
USB Port	Yes (Charging capability for most devices)	
Heart Rate	Contact heart rate and telemetry (Optional chest strap required)	

L10 COMMERCIAL WARRANTY

The Club warranty covers products for unlimited hours in a pay-for-membership facility. 5-year parts, 2-year wear items (deck and belt), 90-day high-wear items (USB port), 1-year labor.

Drive Motor	5HP AC Drive
Speed Range	0.5 - 15.5 mph (220VAC) 0.5 - 12.5 mph (110 VAC)
Incline	0% - 15%
Treadbelt	22" W x 60" L
Frame Material	Steel
Deck	1" Reversible
Roller Size	3 1/2"
Fan	Yes
Accessory Pockets	Phone, tablet and 2 water bottles holders
Step-up Height	9"
Electrical Requirement	Dedicated lines required: 220 VAC, 50/60Hz, 10 amps (standard) 110 VAC, 50/60Hz, 20 amps (optional)
Max User Weight	500 lbs.
Dimensions	83" x 34" x 64"
Certifications	UL, CAN, CE (TUV)

To review additional treadmill options, please visit us at www.landice.com



COMMERCIAL BIKES RELIABILITY & PERFORMANCE

THE NEW
LANDICE
STANDARD



COMMERCIAL WARRANTY

5-year parts 1-year labor





THE NEW STANDARD

Complete with comfort, conveniences and innovation, the R9 and U9 series represent the new standard in reliability and performance from a name you can trust - Landice.

To review additional bike options, please visit us at **www.landice.com**.

	R9	U9
Frame Type	Step-through recumbent with low step-over height	Upright
Pedal Type	Self-balanced pedals with adjustable straps	Self-balanced pedals with adjustable straps
Seat Adjustment	Forward/backwards with 15 settings	Up/down with 12 settings
Flywheel Weight	15 lbs.	15 lbs.
Resistance System	Eddy current magnetic braking system	Eddy current magnetic braking system
Resistance Range	1-20	1-20
Handlebar	Console grip bars, seat grips with contact heart-rate monitoring and resistance controls	Racing style handlebars with contact heart-rate and resistance controls
Display	LED with multiple feedback windows	LED with multiple feedback windows
Heart Rate	Contact heart rate for heart rate control/ wireless chest-strap (optional)	Contact heart rate for heart rate control/ wireless chest-strap (optional)
Accessories	Water bottle holder, reading rack, accessory pocket	Water bottle holder, reading rack, accessory pocket
Cooling Fan	3 speeds	3 speeds
Electrical Requirement	Self-powered	Self-powered
Transport Wheels	Yes	Yes
Levelers	Yes	Yes
Assembled Weight	205 lbs.	159 lbs.
Dimensions	65.74" L x 25.31" W x 52.20" H	44.56" L x 24.72" W x 58.11" H
Max User Weight	330 lbs.	330 lbs.

WARRANTY

Landice offers a 5-year parts and a 1-year labor warranty to all commercial applications which include light commercial, hotels, health clubs and pay-for-membership facilities. High-wear items such as pedal straps carry a 90-day warranty against defects in material and workmanship.

PROGRAMS

8 Built-in programs (time, distance, calories, fat burn, interval, hills, mountain, road course) 2 Heart Rate programs (heart rate, interval)

5 User programs

WORKOUT FEEDBACK

Speed, Distance, Calories, Cal/Hour, RPM, Resistance, Watts, Time, METS, Heart Rate, Target Heart Rate, Time in Heart-Rate Zone





THE INDUSTRY'S TOP-RATED **ELLIPTICAL WORKHORSE**

MACHINES BUILT TO LAST

he Landice E9 Commercial Elliptical is manufactured to exceed industry standards. It is one of the most durable and safest ellipticals on the market. The E9 accommodates any fitness level with easy entry and one of the lowest step-up heights in the industry. This machine is designed to satisfy light commercial and club applications.

COMMERCIAL WARRANTY

5-year parts

2-year wear items

1-year labor





ELLIPTICAL PANEL

CARDIO



Display	LCD	Heart Rate	Heart rate control with contact heart rate Optional wireless chest-strap
Programs	13 Built-in programs, 7 User-defined programs	Resistance Levels	1 - 20
Keypad	Numeric keypad	Warranty	5-year parts, 2-year wear items, 1-year labor

E9 ELLIPTICAL FEATURES To review additional elliptical options, please visit us at www.landice.com.

User Capacity	500 lbs.	Stride Length	Fixed 21" stride
Active Footprint	35" W x 76" L x 67" H	Drive System	Center Drive
Physical Footprint	35" W x 68" L x 67" H	Flywheel	11" diameter, 20 lbs.
Power	110 VAC, 60Hz, 15A 220 VAC, 60Hz, 15A (optional)	Panel	Cardio
Handrails	2" Medical-Grade Side Rails	Pedals	2" Spacing with Orthopedic Gel Inserts

^{*} Certifications: UL 1647, CAN/CSA - C22.2, CE

WARRANTY

Landice offers a 5-year parts, 2-year wear items, and 1-year labor warranty which is valid for all commercial applications including light commercial, rehabilitation, health clubs and pay-for-membership facilities.

THE ELLIPTICAL WORKHORSE

The Landice E9 Commercial Elliptical offers multiple and varied workouts with just one machine. Its center-drive technology replicates the natural stride of outdoor running with zero-impact on your knees. Stand upright on the frame's stationary platform and isolate your workout to strengthen your upper body using the machine's variable resistance settings.





COMMERCIAL TREADMILLS

SUPERIOR STRENGTH AND DURABILITY



Our treadmills have been placed in the most demanding commercial environments around the world, where our fitness equipment has proven its strength and endurance. When using a Landice treadmill in a commercial facility, you can be confident of its long-lasting and reliable performance.

EXPERT CRAFTSMANSHIP SINCE 1967

A SMOOTH RIDE

Landice is the industry leader in treadmill shock absorption. Our standard VFX Shock Absorption System provides optimum comfort while reducing impact on your joints. It is 5 times softer than running on grass and great for runners and walkers seeking impact reduction.






THE BENCHMARK FOR FITNESS



TREADMILL FRAME COMPARISON

Solid aluminum construction - rust free and durable

	L7 CLUB, L7 LTD	L9 CLUB, L8 LTD
Warranty	5-year parts, 2-year wear items, 1-year labor	5-year parts, 2-year wear items, 1-year labor
User Capacity	400 lbs.	500 lbs.
Equipment Weight	300 lbs.	340 lbs.
Dimensions	35" W x 76.5" L x 60" H	35" W x 83" L x 61.5" H
Running Surface	20" W x 58" L	22" W x 63" L
Power	110 VAC, 60Hz, 15A LTD (standard) Club (optional) 220 VAC, 60Hz, 15A Club (standard)	110 VAC, 60Hz, 15A LTD (standard) Club (optional) 220 VAC, 60Hz, 15A Club (standard)
Roller	2 1/2" 14lbs.	3 1/2" 22lbs.
Step-up Height	5 1/2"	7 1/2"
Speed	0.5 to 12 mph - LTD 0.5 to 11 mph - CLUB	0.5 to 12 mph - LTD 0.5 to 11 mph - CLUB
Incline	0% to 15%	0% to 15%
Drive System	4 HP Continuous duty motor	4 HP Continuous duty motor
Deck	1" - Reversible	1" - Reversible
Control Panels	Pro Trainer Pro Sports Cardio Executive	Pro Trainer Pro Sports Cardio Executive





Designed specifically for high-volume usage in health club settings, the Club treadmills are ideal for walkers, joggers and serious runners alike. An aluminum frame and whisper quiet 4 HP continuous duty motor are just some of the features found on the Club. The L7 offers one of the lowest step-up heights in the industry while the L9 accommodates users over 6 feet tall with a spacious running surface.



Perfect for limited usage applications, the LTD treadmill series accommodates a variety of facilities. The L8 features a 22" wide and 63" long surface which allows even the tallest users to stretch out while exercising. The L7 provides easy deck access with the lowest step-up height in the industry.

TREADMILL PANEL OPTIONS



PRO TRAINER

PRO SPORTS





Display	Digital Display	LCD
Programs	5 Built-in programs 2 User-defined programs	5 Built-in programs 5 User-defined programs
Keypad	N/A	Numeric keypad with express speed and incline keys
Heart Rate	Contact heart rate to display heart rate	Contact heart rate to display heart rate
Warranty	5-year parts	5-year parts

CARDIO

EXECUTIVE





Display	LCD	Touch Screen
Programs	9 Built-in programs 5 User-defined programs 6 Interactive HRC programs	17 Built-in programs 5 User-defined programs 9 Interactive HRC programs
Keypad	Numeric keypad with express speed and incline keys	Numeric keypad with express speed and incline keys
Heart Rate	Contact heart rate	Contact heart rate
Bluetooth	Transmit workout information to Landice app (see website for details)	Transmit workout information to Landice app (see website for details)
Warranty	5-year parts	3-year parts





PHONE: (973) 927-9010 FAX: (973) 927-0630 SALES@LANDICE.COM

March, 2019

Treadmill Club Retail Pricing

Heavy Use Treadmills

110VAC, 15A, 60Hz

Dear Customer:

Thank you for your interest in Landice. For 50 years, Landice has been supplying fitness equipment to the harshest commercial environments. Landice offers the L-Series Club treadmills, designed for heavy use environments where reliability and durability are not a concern but a necessity.

Warranty: The Club treadmills carry a 5 year parts and 1 year labor warranty. Wear items, specifically treadbelts and decks, carry a 2- year warranty. Executive touch-screen console and USB port are warrantied for defects in material and workmanship for 3 years.

To validate this warranty the treadmill needs to be registered with Landice within 30 days of purchase and placed in the aplication for which it has been intended. Warranty is valid for "pay-for-membership" and commercial settings where usage is greater than 5 hours per day.

90 Series	Retail
L7 CLUB Pro Sports	\$4,099
L7 CLUB Cardio	\$4,899
L7 CLUB Executive	\$5,599
L9 CLUB Pro Sports	\$5,399
L9 CLUB Cardio	\$6,199
L9 CLUB Executive	\$6,699

L10 Club - 110VAC (AC Drive), 20A, 60Hz	Retail
L10 CLUB Currently Available	\$5,795
L10 CLUB Pro Sports Coming April 2019	\$5,399
L10 CLUB Cardio Coming April 2019	\$6,199

Options (Only one of the following options can be installed per treadmill)	Retail
*Landice Vision System (LVS): 19" HDTV by Broadcastvision (BVE) with Landice VESA-D Bracket	\$800
(2 yr TV Warranty by BVE)	φουυ
VESA-D Bracket (Holds up to a 19" flat screen TV)	\$250
Tablet Bracket (Adjustable - Holds up to 12" tablet)	\$149.99
Tablet Bracket carries the manufacturer's 1 year warranty	

Additional Options (Multiple items may be chosen)	Retail
*Isolation Leakage Kit (<300 micro-amp) (Not available on L10)	\$167
*900 MHz Audio & Video controls (For Pro Sports & Cardio control panel only) (Only works with MYE systems)	\$150
* 220 VAC, 10A, 50 or 60Hz Power L10 Only	-
C-Safe Power Jack	\$30
*Extended Handrails (Not available on L10)	\$399

^{*}Items must be factory-installed.

If you have any questions or need the name, location and telephone number of your nearest dealer, please feel free to call us at **1-800-LANDICE** or visit us at **www.landice.com**



March, 2019

Treadmill LTD Retail Pricing

Limited Use Treadmills

110VAC, 15A, 60Hz

Dear Customer:

Thank you for your interest in Landice. For 50 years, Landice has been supplying fitness equipment to the harshest commercial environments. Landice offers the L-Series LTD treadmills, designed for light commercial and vertical environments where usage is less than five hours a day.

The LTD treadmills carry a 5 year/5,000 hours parts and 1 year labor warranty. Wear items, specifically treadbelts and decks, carry a 2-year warranty. Executive touch-screen console and USB port are warrantied for defects in material and workmanship for 3 years.

To validate this warranty the treadmill needs to be registered with Landice within 30 days of purchase and placed in the application for which it has been intended. The LTD series is intended for light commercial environments where usage is less than five hours per day in a "non-pay-for-membership" facility.

90 Series	Retail
L7 LTD Pro Sports	\$3,999
L7 LTD Cardio	\$4,799
L7 LTD Executive	\$5,499
L8 LTD Pro Sports	\$5,199
L8 LTD Cardio	\$5,999
L8 LTD Executive	\$6,699

*All LTD treadmills ship with leakage below 300 micro-amp

Options (Only one of the following options can be installed per treadmill)	Retail
*Landice Vision System (LVS): 19" HDTV by Broadcastvision (BVE) with Landice VESA-D Bracket	\$800
(2 yr TV Warranty by BVE)	φουσ
VESA-D Bracket (Holds up to a 19" flat screen TV)	\$250
Tablet Bracket (Adjustable - Holds up to 12" tablet)	\$149.99
Tablet Bracket carries the manufacturer's 1 year warranty	φ149.99

Additional Options (Multiple items may be chosen)	Retail
*900 MHz Audio & Video controls (For Pro Sports & Cardio control panel only) (Only works with MYE systems)	\$150
C-Safe Power Jack	\$30
*Extended Handrails	\$399

^{*}Items must be factory-installed.

If you have any questions or need the name, location and telephone number of your nearest dealer, please feel free to call us at **1-800-LANDICE** or visit us at **www.landice.com**



March, 2019

Rehabilitation Treadmill Retail Pricing

110VAC, 15A, 60Hz

Dear Customer:

Thank you for your interest in Landice. For 50 years, Landice has been supplying fitness equipment to the harshest commercial environments. Landice offers the Rehabilitation series treadmills (RTM) which are intended for light commercial environments where usage is **less** than 5 hours per day.

Warranty: All Rehabilitation series treadmills carry a 5 year/5,000 hours parts and 1 year labor warranty. Wear items, specifically treadbelts and decks, carry a 2-year warranty. USB port warrantied for defects in material and workmanship for 3 years.

To validate this warranty the treadmill must be registered with Landice within 30 days of purchase and placed in the application for which it was intended. "Heavy use" and "pay-for-membership" facilities such as health clubs, gyms and YMCAs are not eligible for this warranty program.

90 Series	Retail
L7-RTM	\$4,295
L8-RTM	\$5,495

Options (Only one of the following options can be installed per treadmill)	Retail
*Landice Vision System (LVS): 19" HDTV by Broadcastvision (BVE) with Landice VESA-D Bracket	\$800
(2 yr TV Warranty by BVE)	\$600
VESA-D Bracket (Holds up to a 19" flat screen TV)	\$250
Tablet Bracket (Adjustable - Holds up to 12" tablet)	\$149.99
Tablet Bracket carries the manufacturer's 1 year warranty	\$149.99

Additional Options (Multiple items may be chosen)	Retail
*Reversing belt direction with remote Stop/Start switch	\$600
*L7 Orthopedic Suspension System	\$300
*L8 Orthopedic Suspension System	\$500
*Remote Stop/Start switch	\$225
*Hospital Isolation Leakage Transformer (<100 micro-amp)	\$550
*220VAC, 15A, 60Hz Power	\$250
C-Safe Power Jack	\$30
Cardio Package (For Wireless Chest Strap)	\$100
(Includes Transmiter & Belt)	\$100

^{*}Items must be factory-installed.

If you have any questions or need the name, location and telephone number of your nearest dealer, please feel free to call us at **1-800-LANDICE** or visit us at **www.landice.com**



PHONE: (973) 927-9010 FAX: (973) 927-0630 SALES@LANDICE.COM

February 1, 2019

Elliptical Commercial Retail Pricing Limited and Heavy Use Elliptical

110VAC, 15A, 60Hz

Dear Customer:

Thank you for your interest in Landice. For 50 years, Landice has been supplying fitness equipment to the harshest commercial environments. Landice offers the E9 Elliptical, designed for light institutional, rehabilitation and heavy club environments where reliability and durability are not a concern but a necessity.

Warranty: All commercial ellipticals carry a 5 year parts and 1 year labor warranty. The headphone jack and USB port are warrantied for defects in material and workmanship for 3 years.

To validate this warranty the elliptical needs to be registered with Landice within 30 days of purchase and placed in the application for which it has been intended. This warranty is valid for all commercial applications including light commercial, rehabilitation, health clubs and "pay-for-membership" facilities.

Series	Retail
E9 Cardio Elliptical	\$3,795

Options (Only one of the following options can be installed per elliptical)	Retail
*Landice Vision System (LVS): 19" HDTV by Broadcastvision (BVE)	\$800
with Landice VESA-D Bracket (2 yr TV Warranty by BVE)	
VESA-D Bracket (Holds up to a 19" flat screen TV)	\$250
Tablet Bracket (Adjustable, holds up to 12" tablet)	\$150
Tablet Bracket carries the manufacturer's 1 year warranty	\$150

Additional Options (Multiple items may be chosen)	Retail
*220VAC, 15A, 50 or 60 Hz	-
C-Safe Power Jack	\$30

^{*} Items must be factory-installed.

If you have any questions or need the name, location and telephone number of your nearest dealer, please feel free to call us at **1-800-LANDICE** or visit us at **www.landice.com.**





February 1, 2019

Bike Commercial Retail Pricing

Dear Customer:

Thank you for your interest in Landice. For 50 years, Landice has been supplying fitness equipment to the harshest commercial environments. The Landice Commercial Bike will accommodate all commercial applications including light commercial, rehabilitation, health clubs, and "pay-for-membership" facilities.

The R9 Recumbent and the U9 Upright are self-powered machines that are aesthetically designed with the user and facility in mind. Each bike comes with contact heart-rate, programs, fingertip controls for resistance, and a well-cushioned, adjustable seat. These are just a few attractive features found on our upright and step-through recumbent bikes.

Warranty: All commercial bikes carry a 5 year parts and 1 year labor warranty. High-wear items, such as pedal straps, carry a 90-day warranty against defects in material and workmanship.

To validate this warranty the bike needs to be registered with Lanice within 30 days of purchase and placed in the application for which it has been intended. This warranty is valid for all commercial applications including light commercial, rehabilitation, health clubs and "pay-for-membership" facilities.

Upright	Retail
U9	\$2,895
Recumbent	Retail
R9	\$3,295

Options	Retail	
*Landice Vision System (LVS): 19" HDTV by Broadcastvision (BVE) with Landice VESA-D Bracket	et \$800	
(2 yr TV Warranty by BVE)		
VESA-D Bracket (Holds up to a 19" flat screen TV)	\$250	
Cardio Package Wireless Chest Strap (Includes Transmitter & Belt)	\$100	
Pre-Assembled Product in customized box	\$300	

^{*} Items must be factory-installed.

If you have any questions or need the name, location and telephone number of your nearest dealer, please feel free to call us at **1-800-LANDICE** or visit us at **www.landice.com.**

SPORTS/PHYSICAL THERAPY & REHABILITATION

REHABILITATION TREADMILLS ELLIPTICALS - BIKES

The Landice line of rehabilitation products provides the very best in functional usage and reliability. From reversing treadmills to low-impact ellipticals and easy-to-start self-powered bikes, Landice fitness equipment provides the perfect tools to assist a wide variety of patients in their recovery and rehabilitation.



L7 / L8 Rehab Treadmills E9 Ellipticals R9 / U9 Recumbent & Upright Bikes



THE ROAD TO RECOVERY STARTS HERE

L7 & L8 REHAB TREADMILLS

Made with the finest materials, the L7 and L8 Rehabilitation Treadmills provide the best and safest support for all your rehabilitative programs. With a low step-up height, zero starting speed, 300 micro-amp isolation leakage kit and extended parallel medical handrails, these treadmills are ideal for any physical therapy and sports conditioning center. A number of unique options are also available, such as a reversing treadbelt for downhill walking, 100 micro-amp hospital isolation leakage kit, and an orthopedic suspension system. For a complete list of options please visit us at Landice.com.

TREADMILL FRAME COMPARISON

Solid aluminum construction - rust-free and durable

	L8	L7
User Capacity	500 lbs.	400 lbs.
Equipment Weight	305 lbs.	265 lbs.
Dimensions	35" W x 83" L x 61" H	35" W x 76" L x 59" H
Running Surface	22" W x 63" L	20" W x 58" L
Power	110 VAC, 60Hz, 15A 220 VAC, 60Hz, 15A (optional)	110 VAC, 60Hz, 15A 220 VAC, 60Hz, 15A (optional)
Rollers	3 1/2" 22 lbs.	2 1/2" 14 lbs.
Step-up Height	7 1/2"	5 1/2"
Speed	0.1 to 12 mph	0.1 to 12 mph
Incline	0% to 15%	0% to 15%
Drive System	4 HP Continuous Duty Motor	4 HP Continuous Duty Motor
Deck	1" - Reversible	1" - Reversible
Control Panel	Rehabilitation	Rehabilitation
Warranty*	5 yrs. parts/2 yrs. wear items/ 1 yr. labor	5 yrs. parts/2 yrs. wear items/ 1 yr. labor

^{*}Treadmills are covered by the LTD warranty which offers coverage for usage of less than 5 hours per day.









COMFORTABLE AND SAFE REHAB

BIKE SPECIFICATIONS

	R9	U9
Frame Type	Step-through recumbent with low step-over height	Upright
Pedal Type	Self-balanced pedals with adjustable straps	Self-balanced pedals with adjustable straps
Seat Adjustment	Forward/backwards with 15 settings	Up/down with 12 settings
Flywheel Weight	15 lbs.	15 lbs.
Resistance System	Eddy current magnetic braking system	Eddy current magnetic braking system
Resistance Range	1-20	1-20
Handlebar	Console grip bars, seat grips with contact heart-rate monitoring and resistance controls	Racing style handlebars with contact heart-rate and resistance controls
Display	LED with multiple feedback windows	LED with multiple feedback windows
Heart Rate	Contact heart rate for heart rate control/ wireless chest-strap (optional)	Contact heart rate for heart rate control/ wireless chest-strap (optional)
Accessories	Water bottle holder, reading rack, accessory tray	Water bottle holder, reading rack, accessory tray
Cooling Fan	3 speeds	3 speeds
Power Requirement	Self-powered	Self-powered
Transport Wheels	Yes	Yes
Levelers	Yes	Yes
Assembled Weight	205 lbs.	159 lbs.
Dimensions	65.74" L x 25.31" W x 52.20" H	44.56" L x 24.72" W x 58.11" H
Max User Weight	350 lbs.	350 lbs.
Warranty*	5 yrs. parts/1 yr. labor/90 days for high-wear items	5 yrs. parts/1 yr. labor/90 days for high-wear items

^{*}Bikes are covered by the Club warranty which offers coverage for usage of more than 5-hours per day.

R9 / U9 BIKES

The Landice R9 & U9 bikes offer a comfortable and safe rehabilitation option. The wide step-through design on the R9 allows for easy access along with superior back support. The U9 offers well-cushioned seating with adjustable height levels to support a personalized lower-body rehabilitation regimen.





NATURAL BIOMECHANICS - LOW IMPACT

E9 ELLIPTICAL TRAINER

Patients at any athletic level from beginner to professional will find physical benefits and rehabilitative functionality on a Landice.

The E9 offers one of the only fitness units that enables both upper and lower body exercise capabilities. Patients can stand upright on the frame's stationary footpads and perform an isolated workout to strengthen the upper body. This back-and-forth motion is considered a preferable position as opposed to a seated rotational movement.

For the lower body, the centerdrive technology replicates the biomechanics of walking or running. The E9 provides a low impact alternative to treadmills. The elliptical also features an accessible, safe, stable and patient-friendly exercise platform. Users can easily grab the side rails, step-up and safely start a workout. The pedals will move only when the patient engages the upper body handrails and/or foot pedals.



E9 ELLIPTICAL FEATURES

500 lbs.	Stride Length	Adjustable 17" - 23"
35" W x 76" L x 67" H	Drive System	Center Drive
35" W x 68" L x 67" H	Flywheel	11" diameter, 20 lbs.
110 VAC, 60Hz, 15A 220 VAC, 60Hz, 15A (optional)	Panels	Pro, Pro Sports, Cardio, Executive
2" Medical-Grade Side Rails	Pedals	2" Spacing with Orthopedic Gel Inserts
	35" W x 68" L x 67" H 110 VAC, 60Hz, 15A 220 VAC, 60Hz, 15A (optional)	35" W x 68" L x 67" H Flywheel 110 VAC, 60Hz, 15A 220 VAC, 60Hz, 15A (optional)

^{*}Ellipticals are covered by the Club warranty which offers coverage for usage of more than 5-hours per day.

The Landice E9 is available in 4 control panel styles: Executive, Cardio, Pro Sports, and Pro. For more information on these consoles, please visit us at Landice.com.

Landice engineers, assembles and tests the finest specialty fitness equipment on the market and is one of the only manufacturers to do so in the USA. Landice has been recognized repeatedly by leading consumer rating publications as having the world's finest treadmills and ellipticals.

Visit us at **www.landice.com** for additional options and complete warranty information.

